



Read Write Inc. Phonics Parents' Meeting

Who can help?

Mrs Watson (RW) – EYFS and Phonics Lead

& Teacher in Reception

Miss Cole (RC) - Reception

Plan School Nurser


Mrs Keating (RK) – Reception



Why am I here?

- Share Pitmaston's ethos of reading
- Importance of sharing books and 'book talk'
- Learn steps for Phonics teaching in Reception
- Reading material/ books your child will bring home
- How to help with sound learning (reading & writing)











At Pitmaston;



"reading is the golden thread running through each child's learning journey."

"We aspire for every child to leave Year 6 as a fluent, confident reader with a thirst and true love for reading..."

"foster a habit of reading widely and often, both for information and for enjoyment."





Reading at home & picture books;

50 Recommended Reads for...

Reception

Which ones have you read?





"million word gap"

"kids who are read only one book a day will hear about 290,000 more words by age 5 than those who don't regularly read books"

"Kids who hear more vocabulary words are going to be better prepared to see those words in print when they enter school,"

Jessica Logan, Ohio University



Story Time at Home

- Find a quiet, comfortable place
- Read to your child
- Ask lots of questions and share opinions
- Encourage them to think about new words
- Have fun and laugh!
- Make it a positive experience

Reading with Early Years Children Comprehension Questions How can I help my child's understanding of the book? Becalling Eay Facts At the end of the page, ask them one of these questions. Let them read back through the text, or read the text adout to them, allowing them to find or hear the ansiser. What is happening in the picture? Who are the characters in the book? Where do they live? How is the character feeling? Where do the stray take place? When did the stray take place? Tell me about the main character - (Young, ald, Friendly, miserable, lenely, popular...) Predicting and Explaining After the children have read of fee pages, on they predict what will happen next? OR explain why something has happened. If they find this difficult, give them suggestions. What do you think this character and that?

Discuss the ending of the book with the children. Give them some time to digest what they have read with

What happened in the story?
How does the story make you feel?
What do you think about the ending of the story?
What was your favourite part of the story? Why

Book Talk

You're never too old, too wacky, too wild, to pick up a book and read to a child.



Encourage them to think about new words & talk...

Talk to your child as much as possible and 'feed' them new and ambitious vocabulary.

"Let's eat our lunch now."

"Let's munch our lunch now."

"Let's scoff our lunch now."

"Let's devour our lunch now!"

You're looking ... not just... but...







Vocabulary

Enrich conversations through description:

"Look at that rain. It looks like little diamonds sparkling on the window pane!"

Have fun with words and language.

"I'm as hot as a spud in a cooking pot!"

Praise your child for using new words or interesting phrases



Teach a child to read and keep that child reading [and talking] and we will change everything.

And I mean everything.



Jeanette Winterson



Read Write Inc. Phonics

Who is Read Write Inc. Phonics for?

- Nursery Y1 (KS1)
- Catch Up throughout KS2

Children new to English

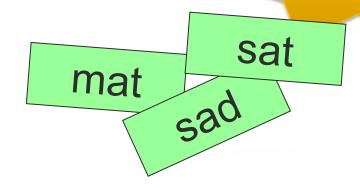




Systematic approach



What is Read Write Inc. Phonics?





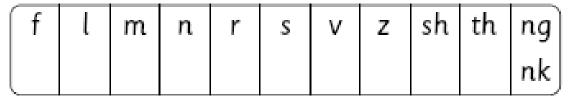





Simple Speed Sounds

Simple Speed Sounds chart

Consonants: stretchy



Consonants: bouncy



Vowels: bouncy

Vowels: stretchy



Vowels: stretchy





Pure Sounds

Set 1 Sounds







Blending using Fred Talk










Set 1 Lesson in School



Speed Sounds



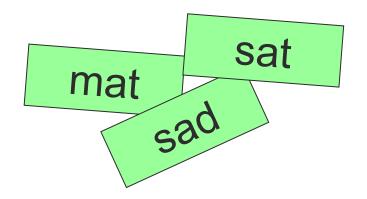


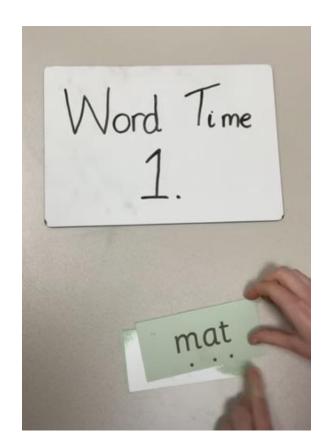


Set 1 Lesson in School



Word Time








Incidental Blending! Let's use some Fred Talk...













Fred Fingers



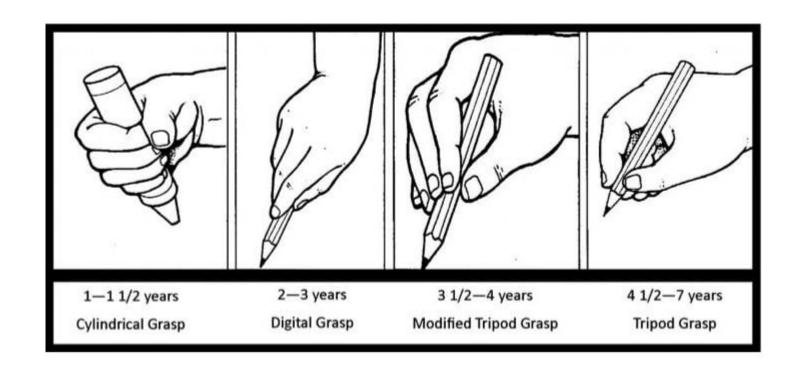
How does Read Write Inc. teach spelling?








Pencil Grip...





Pencil Grip...





What should my child read at home?

Sound blending books



Ditty sheets



'Reading for Pleasure' book



Sound

Blending 2

Write



How can I help at home?

Tapestry updates





My Set 1 Speed Sounds Book


 Daily Sound Sheets: reading & writing





Summary...

Things to remember:







- EVERY book you read is building word recognition, understanding of stories and a love of words, books and reading
- Talking to our children about books and words widens their vocabulary
- Set 1 Sounds pure sounds are crucial
- Key phrases for reading and writing words: 'Fred Talk' & 'Fred Fingers'
- Incidental blending: c − oa − t b − a − g
- Pencil grip: Pinch and Flip
- Book Bag Books & 'Reading for Pleasure' book
- Daily practice: sound sheets and Tapestry updates











Online resources available

Ruth Miskin Parents' Page:

http://www.ruthmiskin.com/en/parents/

Ruth Miskin Facebook:

https://www.facebook.com/miskin.education

Free e-books for home reading:

http://www.oxfordowl.co.uk/Reading/



Reading feeds the imagination, it expands horizons and offers new and exciting ways of seeing and making sense of our lives and of the world around us.

Michael Morpurgo



